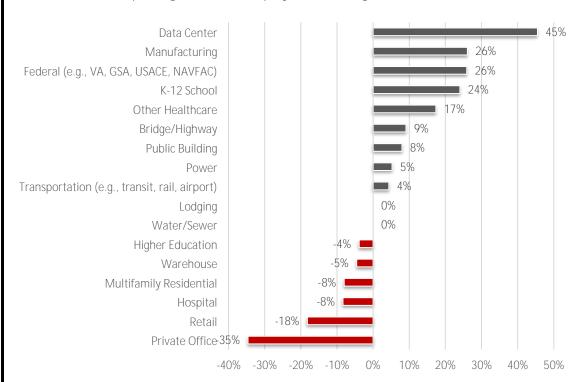


## 2025 Construction Outlook Colorado Survey Results

Total Responses: 32. Responses varied for some questions. Percentages are based on responses to each question and may not sum to 100 due to rounding.

1. Compared to 2024, do you expect the available dollar value of projects you compete for in 2025 to be higher/lower/about the same (answer for all market areas in which your business operates) Responses: 32

Net % expecting 2025 value of projects to be Higher or Lower than 2024

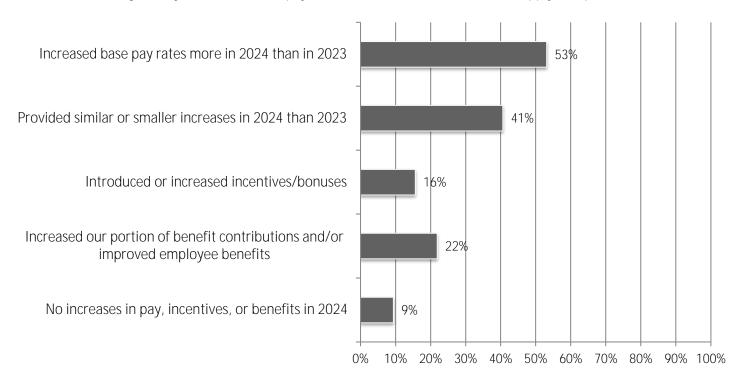


64%     18%     18%       48%     22%     30%       44%     19%     37%       44%     20%     36%       35%     17%     48%       32%     23%     45%       32%     24%     44%       32%     26%     42%       30%     26%     43%       30%     30%     39%       27%     27%     45%       27%     31%     42%       32%     36%     32%       28%     36%     36%			
48%     22%     30%       44%     19%     37%       44%     20%     36%       35%     17%     48%       32%     23%     45%       32%     24%     44%       32%     26%     42%       30%     36%     39%       27%     27%     45%       27%     31%     42%       32%     36%     32%       28%     36%     36%	Higher	Lower	Same
44% 19% 37%   44% 20% 36%   35% 17% 48%   32% 23% 45%   32% 24% 44%   32% 26% 42%   30% 26% 43%   30% 30% 39%   27% 27% 45%   27% 31% 42%   32% 36% 32%   28% 36% 36%	64%	18%	18%
44% 20% 36%   35% 17% 48%   32% 23% 45%   32% 24% 44%   32% 26% 42%   30% 26% 43%   30% 30% 39%   27% 27% 45%   27% 31% 42%   32% 36% 32%   28% 36% 36%	48%	22%	30%
35% 17% 48%   32% 23% 45%   32% 24% 44%   32% 26% 42%   30% 26% 43%   30% 30% 39%   27% 27% 45%   27% 31% 42%   32% 36% 32%   28% 36% 36%	44%	19%	37%
32%   23%   45%     32%   24%   44%     32%   26%   42%     30%   26%   43%     30%   30%   39%     27%   27%   45%     27%   31%   42%     32%   36%   32%     28%   36%   36%	44%	20%	36%
32% 24% 44%   32% 26% 42%   30% 26% 43%   30% 30% 39%   27% 27% 45%   27% 31% 42%   32% 36% 32%   28% 36% 36%	35%	17%	48%
32% 26% 42%   30% 26% 43%   30% 30% 39%   27% 27% 45%   27% 31% 42%   32% 36% 32%   28% 36% 36%	32%	23%	45%
30% 26% 43%   30% 30% 39%   27% 27% 45%   27% 31% 42%   32% 36% 32%   28% 36% 36%	32%	24%	44%
30% 30% 39%   27% 27% 45%   27% 31% 42%   32% 36% 32%   28% 36% 36%	32%	26%	42%
27% 27% 45%   27% 31% 42%   32% 36% 32%   28% 36% 36%	30%	26%	43%
27% 31% 42%   32% 36% 32%   28% 36% 36%	30%	30%	39%
32% 36% 32%   28% 36% 36%	27%	27%	45%
28% 36% 36%	27%	31%	42%
	32%	36%	32%
	28%	36%	36%
21%   29%   50%	21%	29%	50%
23% 41% 36%	23%	41%	36%
12% 46% 42%	12%	46%	42%

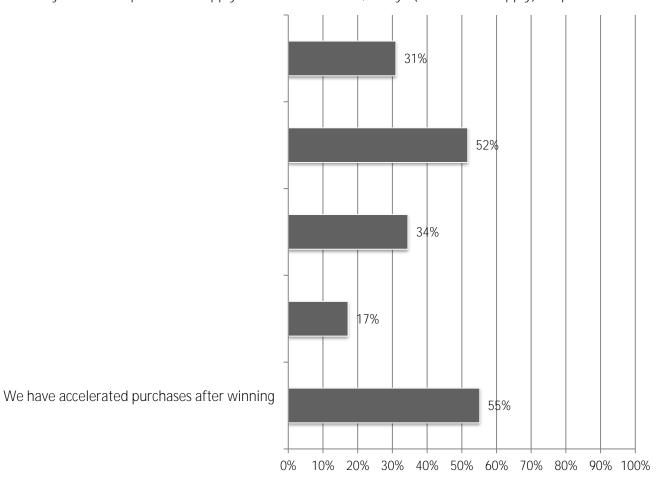
\*Net e al diffe ence be een n mbe f Highe and L e e n e a e cen f al

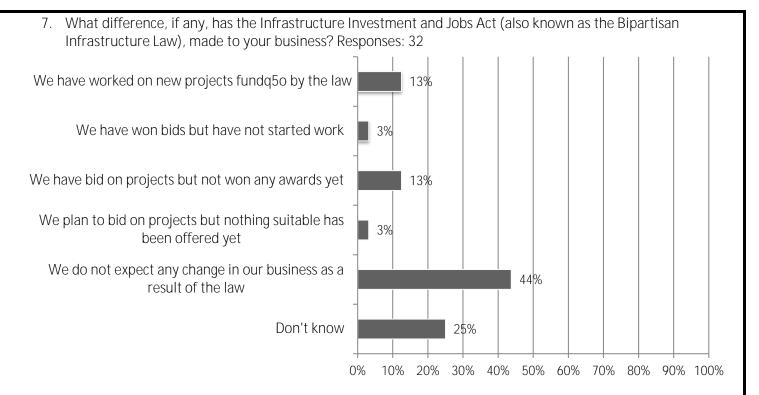
2.	What percentage change do you expect in your headcount in 2025? Responses: 32
3.	Describe your difficulty in filling open positions

5. What changes did your firm make in pay or benefits in 2024? (mark all that apply) Responses: 32

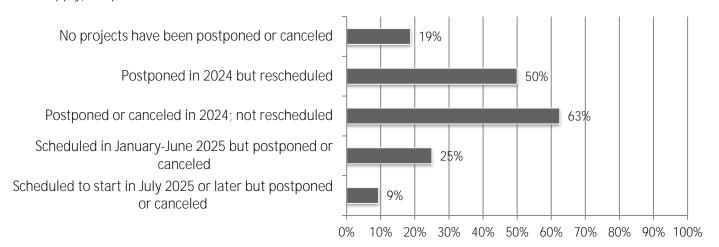


6. How has your firm responded to supply-chain issues in 2024, if any? (mark all that apply) Responses: 29

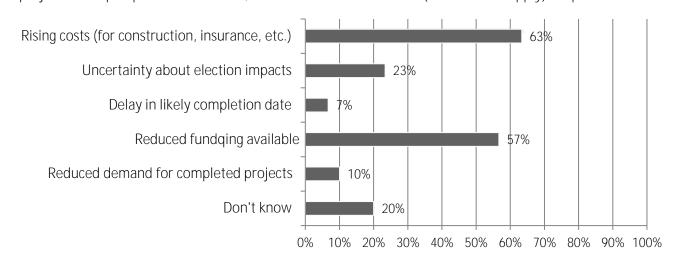




8. Did an owner postpone or cancel any projects that were scheduled to start in 2024 or 2025? (mark all that apply) Responses: 32



9. If projects were postponed or canceled, what was the main reason? (mark all that apply) Responses: 30



10. What are your biggest concerns for 2025? (mark all that apply) Responses: 32

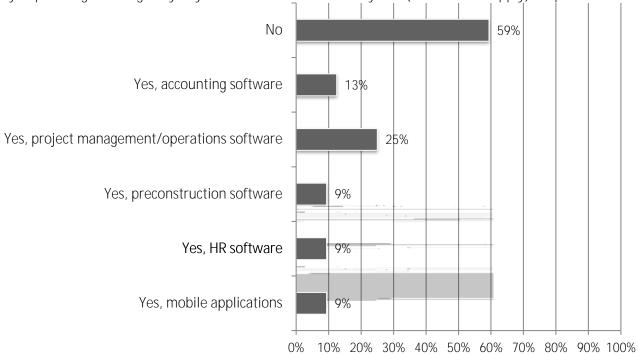
11. What challenges, if any, do you see regarding the safety and health of your firm's workers? (mark all that apply) Responses: 31



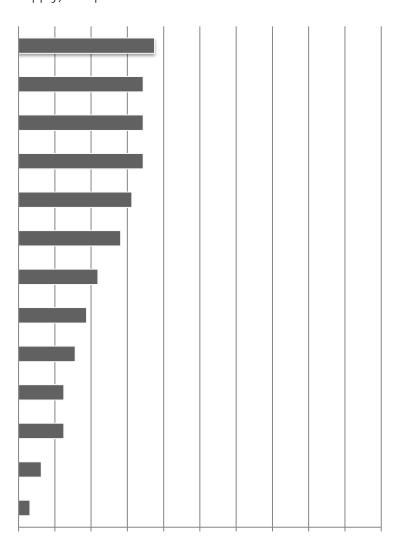
12. Compared to 2024, will your firm's 2025 investment in the following technologies change? (mark all that apply) Responses: 32

		1	1
Estimating software	44%	0%	56%
Artificial intelligence	43%	0%	57%
Accounting software	38%	0%	63%
Document management software	32%	3%	65%
Project management software	31%	0%	69%
Fleet tracking/management software	28%	0%	72%
Human resources (HR) software	28%	0%	72%
Offsite production	26%	0%	74%
Scheduling software	26%	0%	74%
Payroll software	25%	0%	75%
Tool/asset management/tracking	23%	0%	77%
Building Information Modeling (BIM)	19%	0%	81%
Subcontractor bid management/ITB software	19%	0%	81%
Project collaboration software	17%	0%	83%
Client relationship management (CRM) software	16%	3%	81%
Prequalification software	13%	0%	87%
Service management software	13%	0%	87%
Autonomous equipment or vehicles	7%	0%	93%
Drones	6%	0%	94%
3-D printing	3%	0%	97%
Robotics	0%	0%	100%

13. Are you planning to change any of your software solutions this year? (mark all that apply) Responses: 32



14. What are your biggest IT challenges (mark all that apply)? Responses: 32



15. How does your company plan to use mobile software technology? (mark all that apply) Responses: 31

